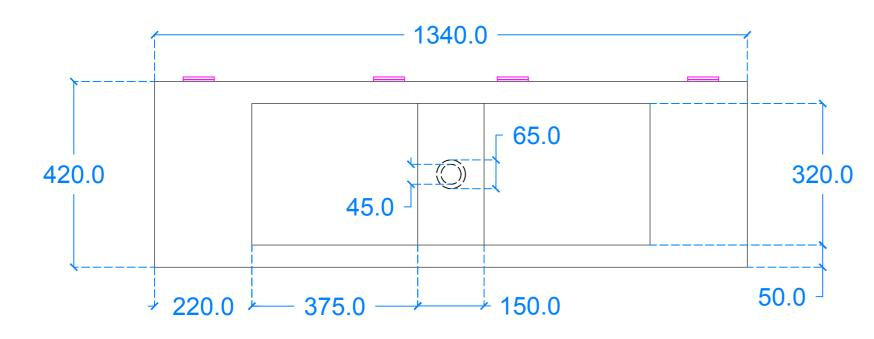
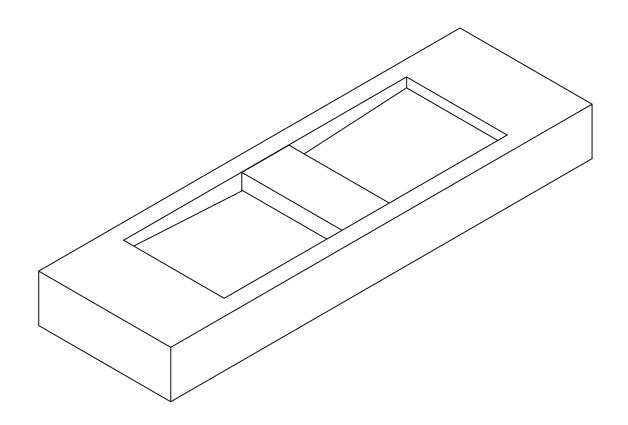
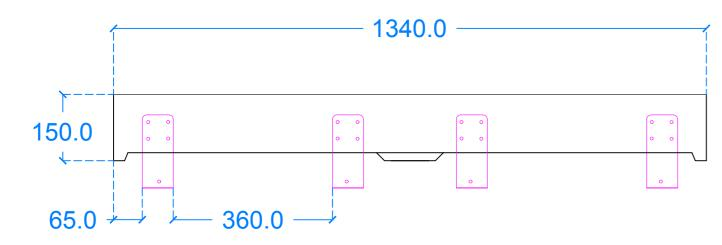
Flor Double C4

Plan View





Back View







50mm walls

L1340 x W420 x H150 mm

Basin Description

General notes

responsibility

contract

Kast work to tolerances of +/-5mm, Joints 3-5mm, vertical

deflection 3mm per linear meter. It is the responsibility of the recipient (client) to check all dimensions are correct and confirm this prior to manufacture. Kast will manufacture only from these drawings on receipt of client confirmation and takes no

dimensions and measurements not reported. This drawing is to be viewed in conjunction with all other

consultants drawings. All dimensions

should be checked and any discrepancies notified to Kast prior to proceeding with works. Any discrepancies found between this drawing and other documents should be referred immediately to Kast. The

author takes no responsibility for any dimensions obtained by scaling from this drawing.

specifications, and all

documentation

Scale Drawn by Weight N/A 197kg

Basin Code FD.C4

Unless otherwise stated, dimensions are in mm



Kast Concrete Basins Ltd

2 - 4 Meden Court

Boughton Industrial Est

Nottingham NG22 9YU

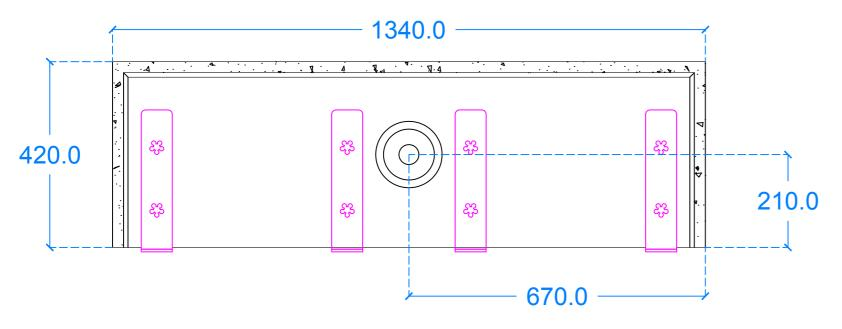
+44 (0)1623 709249

info@kastconcretebasins.com www.kastconcretebasins.com

Side View



Underside View



Section A-A

