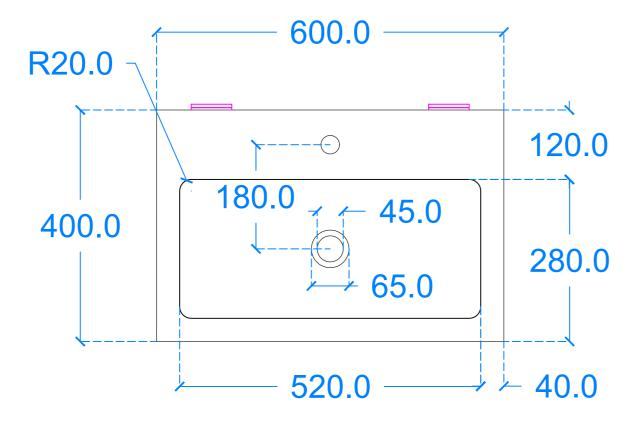
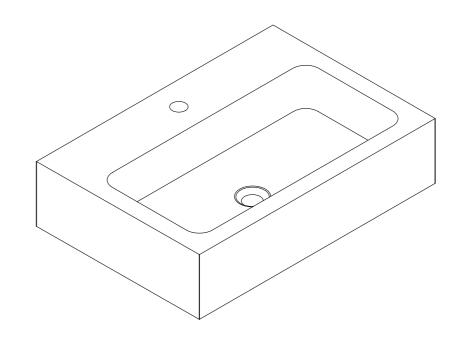
## Plan View

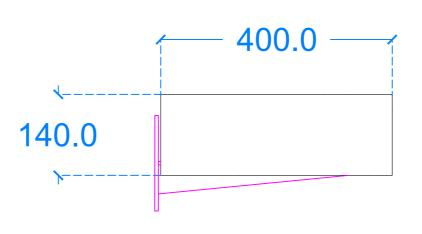
# Jura B1

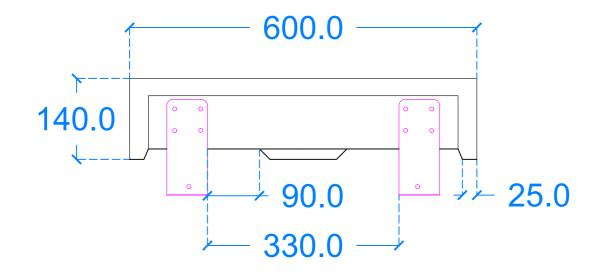




# **Back View**

#### Side View





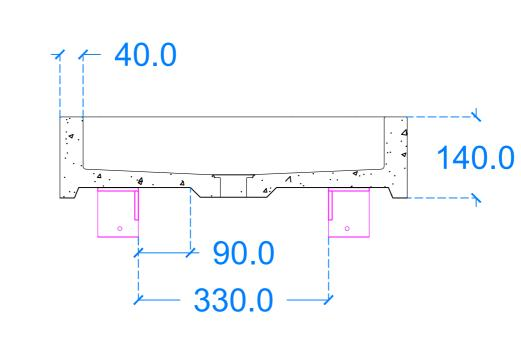
60.0

300.0 -

600.0

## Section A-A

160.0





400.0

Unless otherwise stated, dimensions are in mm

Scale

N/A

Drawn by

GR



Kast Concrete Basins Ltd

2 - 4 Meden Court

**Basin Description** 

Basin Code J.B1

40mm walls

Weight

60kg

L600 x W400 x H140 mm

General notes

Kast work to tolerances of +/-5mm, Joints 3-5mm, vertical

deflection 3mm per linear meter. It is the responsibility of the recipient

(client) to check all dimensions are correct and confirm this prior to manufacture. Kast will manufacture

only from these drawings on receipt of client confirmation and takes no responsibility for incorrect dimensions and measurements not

reported. This drawing is to be viewed in conjunction with all other contract documentation and specifications, and all other consultants drawings. All dimensions

should be checked and any

discrepancies notified to Kast prior to proceeding with works. Any discrepancies found between this

drawing and other documents should

be referred immediately to Kast. The

author takes no responsibility for any dimensions obtained by scaling from this drawing.

Boughton Industrial Est Nottingham NG22 9YU

+44 (0)1623 709249

info@kastconcretebasins.com

www.kastconcretebasins.com